## Welcome to Band at



# Introductions... These are your Band teachers this year!









Mr. Watson
Director of Bands
Clark Intermediate School

Mrs. Lozano
Director of Instrumental Music
Clovis High School

Mr. Boggs
Assistant Director of Bands
Clovis High School

Mr. Madden
Director of Jazz Bands
Clark/Clovis High School

Mrs. Harris
Director of Orchestra
Clark Intermediate School

## Dear Siudenis...

I believe that all of you are amazing and have the potential to be extremely special. I believe that you all deserve a fair break and a chance to grow and be apart of something excellent. I believe you are all winners that can do extraordinary things together this year. This is a place to fall and get back up again, this is the place where your failures turn into your successes.

That being said, your success in the Clark Band Program will depend on how well you know, understand and fulfill the responsibilities each student must assume. The difference between a FAIR musical group and a GREAT musical group is directly related to the acceptance of responsibility by both the student and the teacher. The rules and procedures that will be expanded in the following slides are ones I feel will best aid each of you in attaining our goals of personal growth, musical knowledge, and performance excellence. I hope you are as eager as I am to grow together and achieve a sense of pride and accomplishment.









#### Who is in Marching Band?

- -All band members are in the marching band regardless of whether they are in the 0 period band PE class or not.
- -The Marching band has two types of performances, competitive and community.
  - -All students are expected to attend the "community" performances.
  - -A select amount of students will perform at the "competitive" performances.

#### Schedule and Performances

A calendar of events for the year is posted on our band website www.clarkintermediateband.com. In addition, regular emails and handouts from the directors will have event details and reminders for upcoming performances and events.

### www.clarkintermediateband.com

#### Performance Attire

Marching Band/Percussion/Concert Band

**Boys and Girls (Not Color Guard)** 

- Band Uniform Polo Shirt (Purchased through the band program)
- Black Pants (NO JEANS)
- Long Black Socks
- Black Marching Shoes or Dress Shoes (NO TENNIS SHOES)

#### **Color Guard**

- Warm Ups
- Parade Uniform
- Winter Uniform

#### Band Room During Lunch

- The Band Room will be open during lunch on Monday's Wednesday's Friday's (most of the time)
- CLOSED ON Tuesday's and Thursday's
- No food or drink in the band room.
- You must have your instrument out and practicing individually or with a group.

### CLASS EXPECTATIONS

- 1. LISTEN (WITH YOUR EYES, EARS, AND MOUTH)
- 2. ASSUME BEST INTENTIONS, BE POSITIVE
- 3. IF IT'S NOT YOURS DON'T TOUCH IT.
- Y. ASK
- 5. TRY



### REHEARSAL RULES AND PROCEDURES

- 1. <u>Before Rehearsal</u>: Set up chair and stand, assemble instrument and get music folder, oil slides and valves etc. before sitting down, always have at least 3 reeds, have a pencil to use.
- 2. <u>During Rehearsal</u>: Always Listen and follow instructions, be ready to play, be respectful to your fellow musicians, work to improve your musical talents and abilities, have fun!
- 3. <u>REHEARSAL DISMISSAL</u>: LISTEN TO INSTRUCTIONS, WAIT TO BE DISMISSED BY TEACHER, STACK CHAIRS AND STANDS, PUT ALL MUSIC AND INSTRUMENTS IN LOCKER, CLEAN UP BAND ROOM, LEAVE IN AN ORDERLY MANNER.





### BAND ROOM RULES

- 1. ONLY MUSIC STUDENTS ARE ALLOWED TO ENTER THE BAND ROOM.
- Z. NO FOOD OR DRINKS ALLOWED IN THE MUSIC ROOM. (EXCEPT WATER)
- 3. Instruments/music Binder must be in storage cabinets/locker when not being used.
- 4. ALL STUDENTS MUST HAVE THEIR NAME ON THEIR INSTRUMENT CASE.
- 5. ALL MUSIC MUST BE KEPT IN A BINDER
- 6. RACK AND STACK ALL STANDS AND CHAIRS AT THE END OF EACH PERIOD.
- 7. NO ONE WILL BE ALLOWED TO TOUCH ANY OTHER INSTRUMENTS OR CASE WITHOUT PERMISSION FROM THE TEACHER.

8. ALL MUSIC STUDENTS WILL BE DIRECTLY RESPONSIBLE FOR KEEPING THE BAND ROOM CLEAN.

9. NO ONE WILL BE ALLOWED IN THE MUSIC OFFICE OR STORAGE ROOMS WITHOUT PERMISSION.





# Receded Supplies List.

# CLICK HERE






A digital practice companion

It's also highly recommended that you provide your own copy of

# SOUND INNOVATIONS for Concert Band, Book 1

\*All Band classes will start the year off in this book!



It's also highly recommended that you provide your own copy of

#### FOUNDATIONS FOR SUPERIOR PERFORMANCE

\*Symphonic Band Only



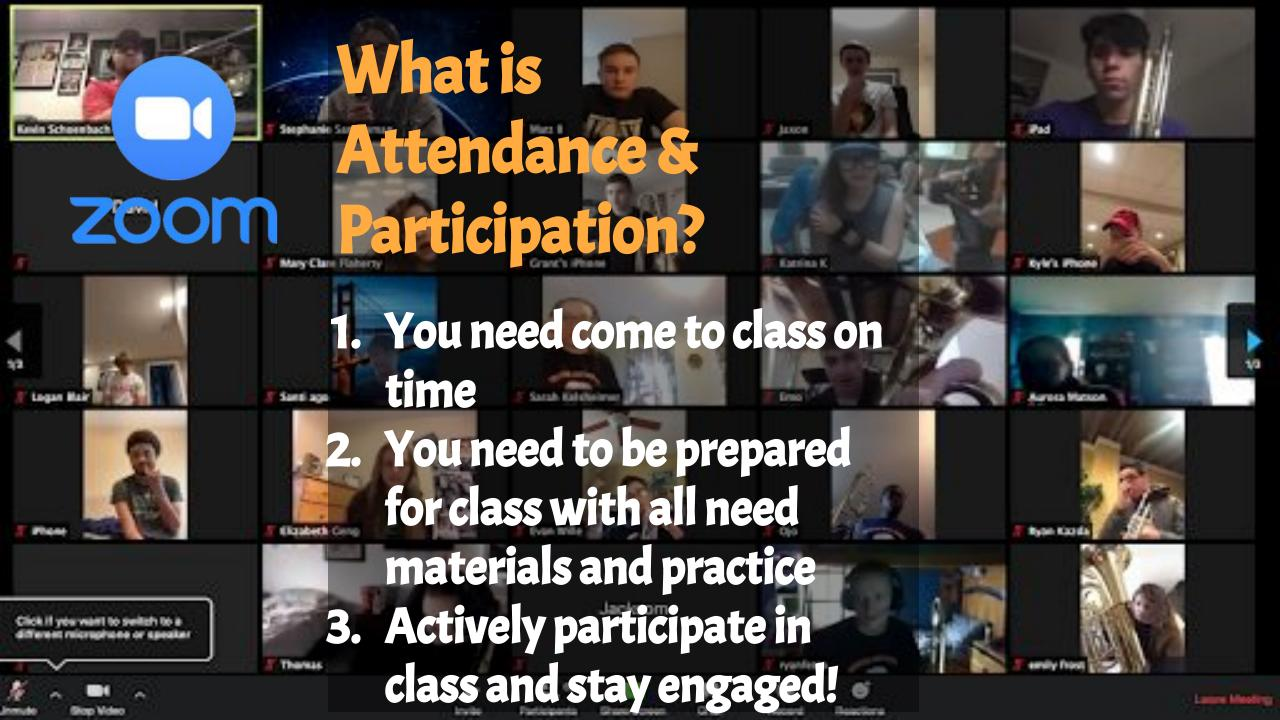
### HOW IS BAND GRADED?

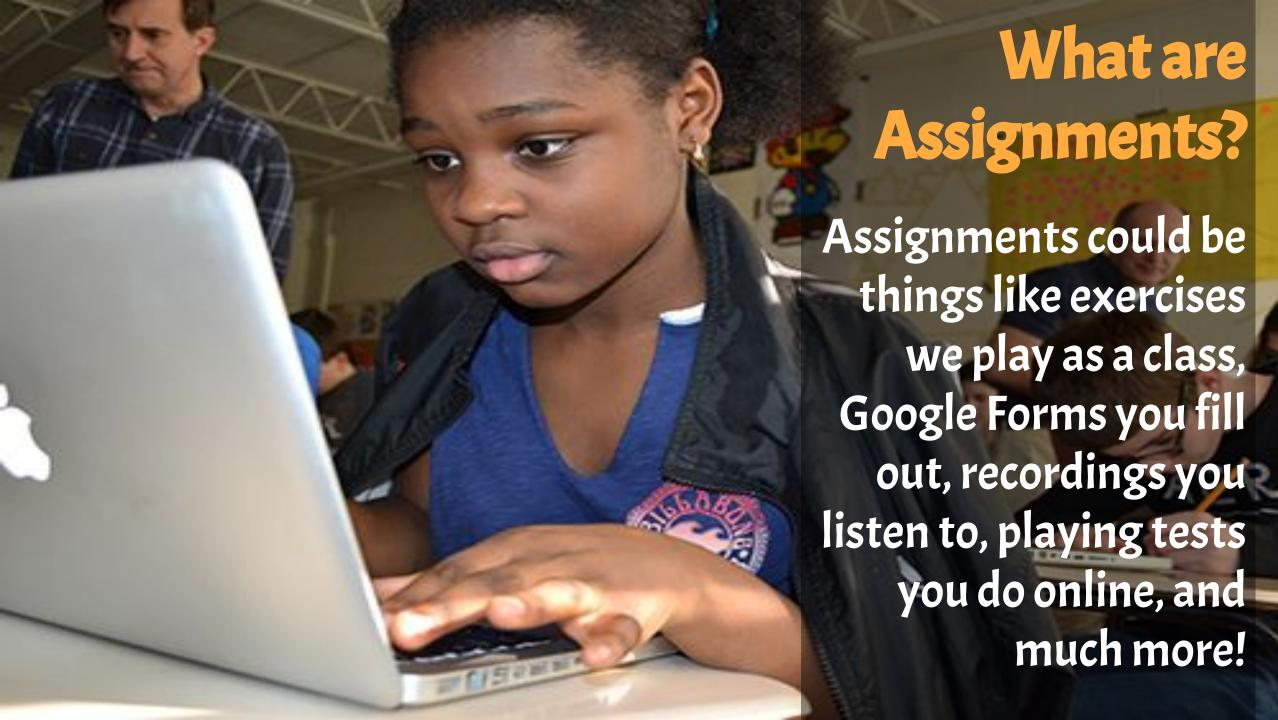
25% is Attendance & Participation

50% is Assignments

Neustockimages

25% is Projects & Performances





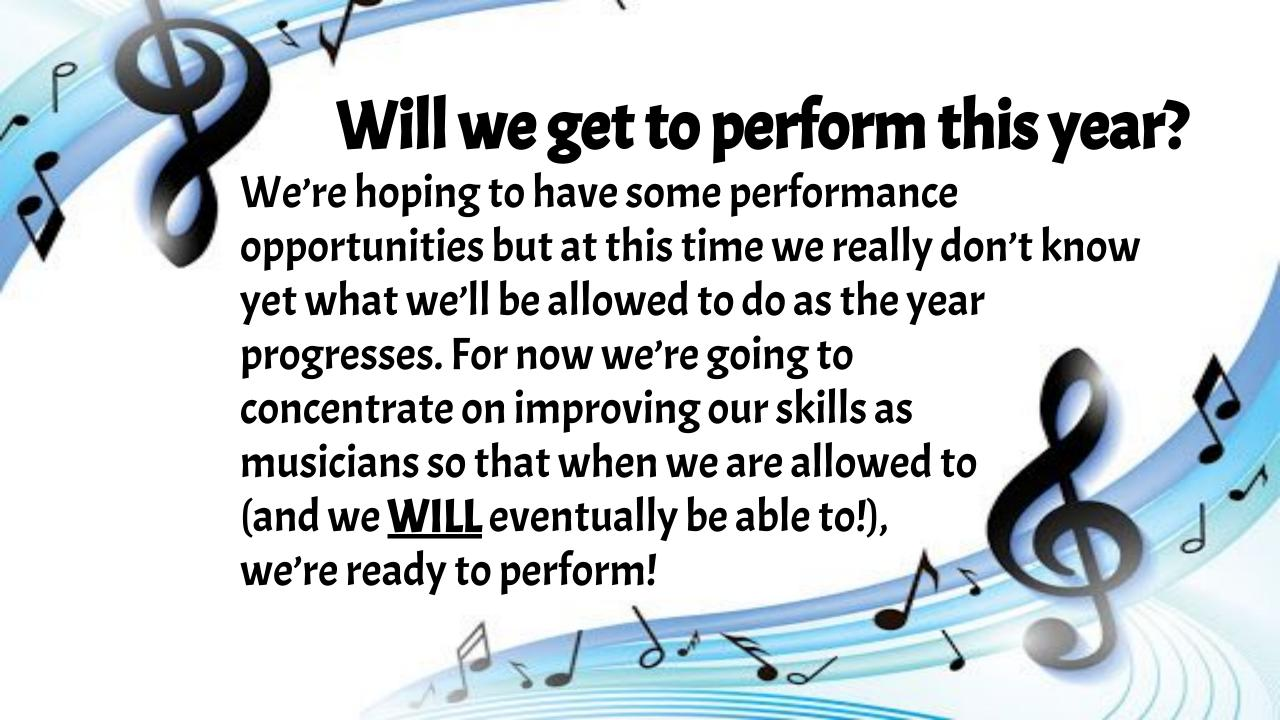


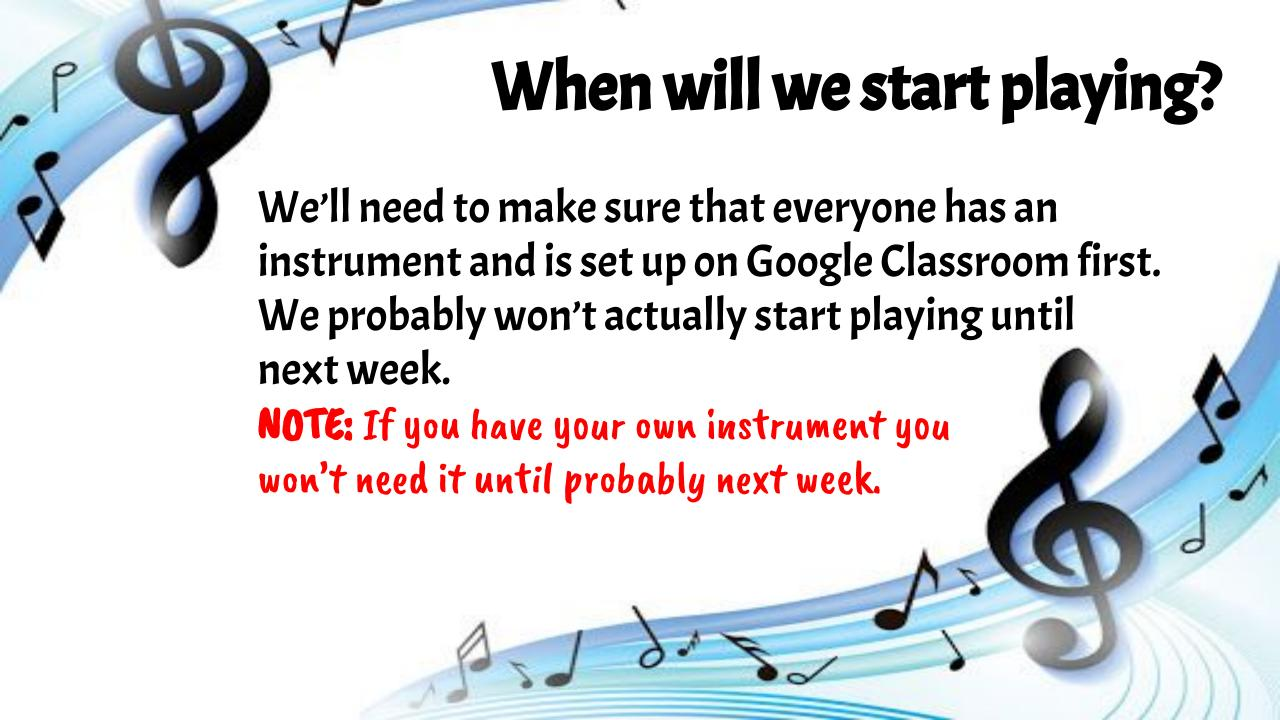


What will I learn this year in Band?

You'll learn Musicianship, Practice skills, Organization, Technique & Scales, Concert etiquette, Teamwork,

Discipline, and much more!









Join Google Classroom today!

Marching Band code: ed sgz



Join Google Classroom today!

Percussion Class code: 5ydwkn3



Join Google Classroom today!

Concert Band Brass code: wkfydzi



Join Google Classroom today!

Symphonic Band code: 5q5|tle



Join Google Classroom today!

Concert Band Woodwinds code: ayrecgu

### Have Questions for Mr. Watson

use Remind or Email

Join today!

O Period Marching Band PE: text @Obandpe to the number 81010
1st period Percussion Band Code: text @clarkperc1 to the number 81010
2nd period Concert Band Brass Code: text @clarkbrass to the number 81010
4th period Symphonic Band Code: text @clarksym4 to the number 81010
6th period Concert Band Woodwinds Class Code: text @clarkww6 to the number 81010

christopherwatson@cusd.com





I KNOW TODAY IS PROBABLY VERY OVERWHELMING AND YOU MIGHT BE ANXIOUS ABOUT THIS SEMESTER IN BAND, BUT DON'T WORRY... I'LL WALK YOU THROUGH EACH THING I'VE DISCUSSED TODAY STEP-BY-STEP, AND WE'LL FIGURE IT OUT TOGETHER!

## Sign in is form for erecit

#### Parents Please

Click Here to sign the Handbook